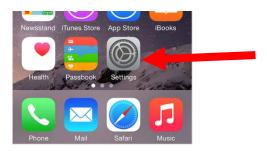
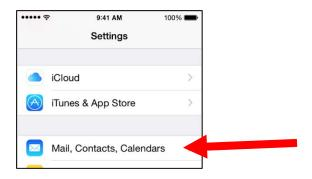
Adding CBSD Email to iPhones

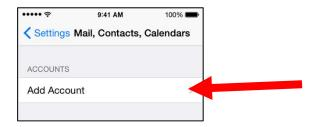
1. Tap Settings.



2. Scroll down and tap Mail, Contacts, Calendars.



3. Tap Add Account.

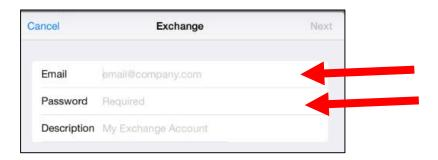


4. Select Exchange Server



5. Add Email: lastname.f123@student.cbsd.org

Password: <your current CBSD network password>



6. Add Server: outlook.office365.com

Domain: <leave this setting blank>

Username and password are the same as in step 5.

